


PROJECT		
FRAMING TYPE		
QUANTITY	DATE	

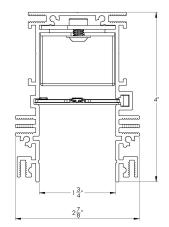
MagneConnect MiR

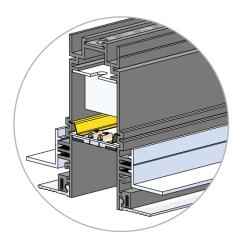


MagneConnect is a revolutionary all-in-one slot framing system. Express your creativity by dynamically repositioning every light fixture to create your individual lighting design.

FEATURES

- · Choice of minimal trim, mud-in flange, or overlap trims, and cover profiles for custom appearances
- Standard and customizable lengths available: field cuttable in 6" sections
- Efficient constant current compatible lighting modules include: downlights, luminous bands, wall washers, adjustable spot lights, and pendants
- 24V Accessories available for use with cameras, daylight harvesting, occupancy sensors, and HVAC controls







ORDERING

	MC MiR	-	-	-
SLOT LENGTH	PRODUCT	TRIM	CONTROL	OPTIONS
Please specify run length	MAGNECONNECT Micro Recessed Slot Framing	F Flush Mount / Mud Flange for Gypsum Ceiling 1 O Overlap	D 1% 0 - 10VA DaliX DMX	2 2 Circuit A/CEM Emergency CircuitSD 347V Step
		Flange Trim ¹ Standard	B BMST Bluetooth BMEE Enocean	Down Transformer (remote)

CONSTRUCTION

- Extruded aluminum track sections
- Power track includes magnetic power modules with 12 gauge through wiring
- · Plug & play connection
- · Suitable for 1/2" and 5/8" Sheetrock

ELECTRICAL

- Magnetic power modules 24V Class 2 constant voltage
- 96" power track 4a, 96W; 48" power track 2A 50W;
 Corner and Tee tracks 2A 50W max
- Must be ordered with specified dimming drivers
 Includes A/C & dim wiring with modular connector
- 120V 277 auto sense
- Utility track is through wired
- · Termination kits are unpowered

LEDS

 Constant current LED lighting fixtures attach and powered via magnetic bus system (fixtures specified separately)

COMPLIANCE

- ETL listed for dry and damp locations pending
- · CSA compliant

PERFORMANCE

- Safe, Class 2 24V constant voltage extruded aluminum recessed slot framing system for ceiling and wall applications
- · HVAC return air compatible
- Field adjustable for 1/2" or 5/8" sheet rock

LENGTHS AND MOUNTING

- 2" wide opening x 4 1/2" high nominal recess depth
- 48" & 96" straight fixed length, all corners appropriate for wall or ceiling use
- 48" field cuttable sections are trimmable in 6" increments
- Mud flange included in all flush mount, standard packages, screws onto main extrusion
- Overlap trim kits sold in 40' kits, field trimmable to minimize joint

FINISHES

- Flush mount / mud trim is unfinished standard
- Choice of Overlap trim available in white, black, and brushed stainless finishes

OPTIONS

- · 2 Circuit A/C
- Emergency Driver & Emergency Circuit options
- · 347V Step Down Driver

WARRANTY

• 3-year limited warranty.

Complete warranty terms available at ElectrixIllumination.com

MAGNECONNECT TRACK COMPONENTS

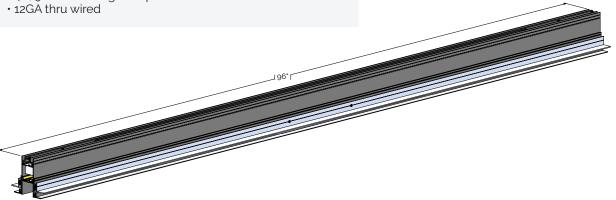
STRAIGHT POWER TRACK

STRAIGHT POWER TRACK, 96" FIXED LENGTH

· Wall or Ceiling use

MC-MiR-PT96

- Splice Kit included4A, 96W max magnetic power module

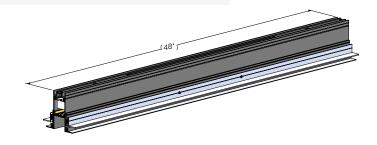


STRAIGHT POWER TRACK, 48" FIXED LENGTH

· Wall or Ceiling use

MC-MiR-PT48

- Splice Kit included
- 2A, 50W max magnetic power module
- 12GA thru wired



STRAIGHT POWER TRACK, 48" FIELD CUTTABLE **IN 6" INCREMENTS**

MC-MiR-PT48T

- · Wall or Ceiling use
- Splice Kit included
 2A, 50W max magnetic power module
 12GA thru wired

MAGNECONNECT TRACK COMPONENTS

CORNER POWER TRACKS

90° CORNER POWER TRACK

24" x 24" fixed length

MC-MiR-PC96

- Wall or Ceiling use
- · Splice kit included
- · 2A, 50W magnetic power module
- 12 GA thru wired

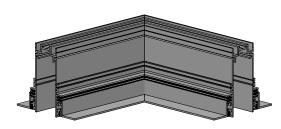
45° CORNER POWER TRACK 24" x 24" fixed length MC-MiR-C45

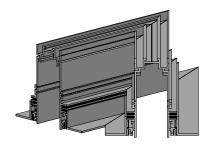
- · Left or Right
- · Wall or Ceiling use
- Splice kit included
- 2A, 50W magnetic power module
- 12 GA thru wired

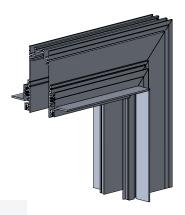
90° INSIDE CORNER 24" x 24" fixed length

MC-MiR-PIC

- · Joins Wall and Ceiling or Inside Corner for Wall
- Splice kit included
- · 2A, 50W power module
- 12 GA thru wired







TEE POWER TRACK

MC-MIR-PTEE 12" x 12" x 12" fixed length

- Left or Right
- · Wall or Ceiling use
- Splice kit included
- 90 x 90°
- · 2A, 50W magnetic power module
- 12 GA thru wired

90° OUTSIDE CORNER MC-MiR-POC

24" x 24" fixed length

- Outside corner to wrap around wall
- · Splice kit included
- 2A, 50W power module
- 12 GA thru wired

RADIUS CORNER POWER TRACK

24" x 24" fixed length 90° MC-MiR-PRC90

- · Left or Right
- · Wall or Ceiling use
- · Splice kit included
- · 2A, 50W magnetic power module
- 12 GA thru wired

RADIUS CORNER POWER TRACK

24" x 24" fixed length 45°

- · Left or Right
- · Wall or Ceiling use
- Splice kit included
- · 2A, 50W magnetic power module
- 12 GA thru wired

CONTROL INTEGRATION & OPTIONS

DIMMABLE

Multiple control protocols, DALI, DMX, 0-10V, BMS. Bluetooth BLE. Enocean

BAC-NET COMPATIBLE

DAYLIGHT SENSOR MODULE

MC-MiR-PRC45

24v, magnetic power couple & attachment

OCCUPANCY/VACANCY SENSOR MODULE

24v, magnetic power couple & attachment

AVAILABLE WIRELESS CONTROL OPTIONS

SYSTEM OPTIONS

2 CIRCUIT A/C

EM CIRCUIT

347V STEP DOWN TRANSFORMER

(remote)

UTILITY TRACK

Aluminum Housing for non-lighting utility use

Flush minimal trim & mud flange for gypsum ceiling included as standard; Utility Track only (cover plates & HVAC accessories ordered seperately)

STRAIGHT UTILITY TRACK, 96" FIXED LENGTH

- · Wall or Ceiling use
- Splice Kit included
- 12GA thru wired

Power modules and magnetic mounting NOT included



MC-MiR-UT96

MC-MiR-UT48

STRAIGHT UTILITY TRACK, 48" FIXED LENGTH

- · Wall or Ceiling use
- Splice Kit included
- 12GA thru wired

Power modules and magnetic mounting NOT included



COVER PLATES

Decorative cover plates of various sizes and finishes available and specified separately.

TRACK ACCESSORIES

MC-MiR-UT-HVAC **HVAC/DIFFUSER RETURN KIT**

TERMINATION PLATE MC-MiR-TP

TERMINATION UNIT

6" fixed length, no power module (slaved to adjacent power track)

OVERLAP FLANGE TRIM 40' kit, field cut to minimize joint

MC-MiR-TU

MAGNECONNECT COMPATIBLE FIXTURES

Constant Current Magnetic LED Luminaires Specified Separately

RECESSED DOWNLIGHTS

MCMi-RD

Low Voltage, Magnetic Power Couple & Attachment Aimable

- Fixed color (2700, 3000, 3500 and 4000K)
- Dynamic white
- · Narrow, medium and wide beam options

ADJUSTABLE SPOT LIGHTS

MCMi-AS

Low Voltage, Magnetic Power Couple & Attachment Aimable

- fixed color (2700, 3000, 3500 and 4000K)
- · dynamic white
- · narrow, medium and wide beam options

LINEAR UPLIGHTS

MCMi-LU

Low Voltage, Magnetic Attachment, Fixed

- Fixed color (2700, 3000, 3500 and 4000K)
- Dynamic white
- Medium and wide beam options

LINEAR WALLWASHERS

MCMi-WW

Low Voltage, Magnetic Power Couple & Attachment,

- Fixed color (2700, 3000, 3500 and 4000K)
- Dynamic white
- · Narrow, medium and wide beam options
- · Asymmetric wall wash option
- 6", 12" & 24" nominal lengths

LINEAR LUMINOUS BANDS

MCMi-L

Low Voltage, Magnetic Power Couple & Attachment

- Fixed color (2700, 3000, 3500 and 4000K)
- Dynamic white
- · Régressed OR flush lens options
- Fixed lengths in 6" increments
- 90° corner fixtures
- 45° corner fixtures

PENDANTS

MCMi-I

Low Voltage, Magnetic Power Couple & Attachment

- Fixed color (2700, 3000, 3500 and 4000K)
- Dynamic white

COMPATIBLE ACCESSORIES

24V Constant Voltage Magnetic Accessories Specified Separately

SECURITY CAMERA MODULE

24v, Magnetic Power Couple & Attachment

SPEAKER MODULE

24v, Magnetic Power Couple & Attachment