×Dealstruck

Tax Refund Survey

Friday, March 04, 2016

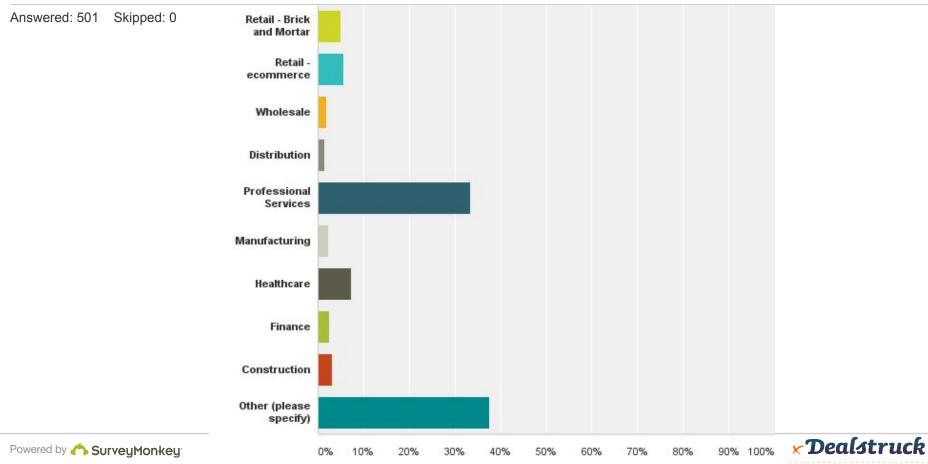
501

Total Responses

Date Created: Monday, February 22, 2016

Complete Responses: 501





Q1: What type of business do you have? (Please check all that apply)

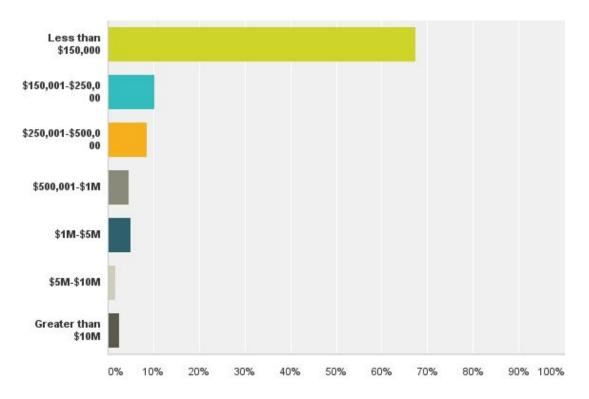
Q1: What type of business do you have? (Please check all that apply)

Answer Choices	Responses	
Retail - Brick and Mortar	4.99%	25
Retail - ecommerce	5.59%	28
Wholesale	1.80%	g
Distribution	1.40%	7
Professional Services	33.33%	167
Manufacturing	2.20%	11
Healthcare	7.39%	37
Finance	2.59%	13
Construction	3.19%	16
Other (please specify)	37.52%	188
fotal		501



Q2: What is your current annual gross revenue?

Answered: 501 Skipped: 0



~Dealstruck

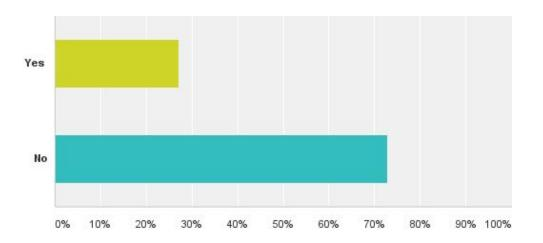


Q2: What is your current annual gross revenue?

Answer Choices	Responses	
Less than \$150,000	67.47%	338
\$150,001-\$250,000	10.18%	51
\$250,001-\$500,000	8.58%	43
\$500,001-\$1M	4.59%	23
\$1M-\$5M	4.99%	25
\$5M-\$10M	1.60%	8
Greater than \$10M	2.59%	13
Total		501



Q3: Do you charge sales tax for your business?





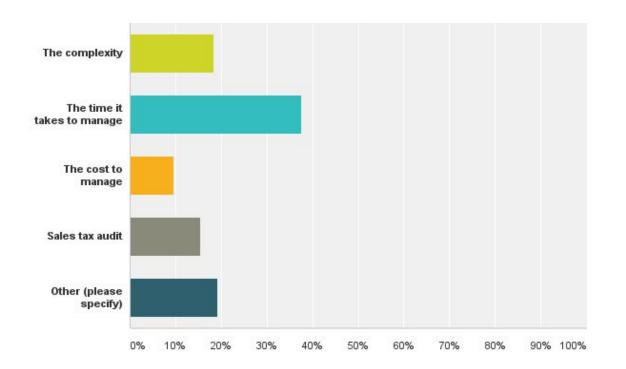
Q3: Do you charge sales tax for your business?

Answer Choices	Responses	
Yes	27.15%	136
No	72.85%	365
Total		501



Q4: What is your biggest pain point around sales tax?

Answered: 136 Skipped: 365



Powered by 🔥 SurveyMonkey

~Dealstruck

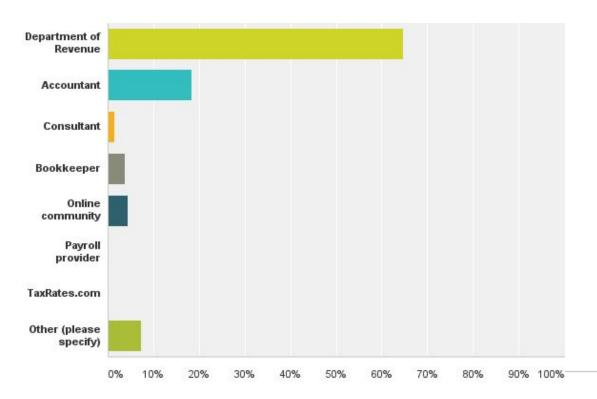
Q4: What is your biggest pain point around sales tax?

Answer Choices	Responses	
The complexity	18.38%	25
The time it takes to manage	37.50%	51
The cost to manage	9.56%	13
Sales tax audit	15.44%	21
Other (please specify)	19.12%	26
Total		136



Q5: How do you get sales tax rate information?

Answered: 136 Skipped: 365



x Dealstruck



Q5: How do you get sales tax rate information?

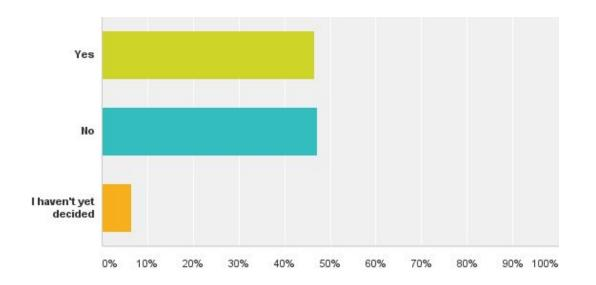
Answered: 136 Skipped: 365

Answer Choices	Responses	
Department of Revenue	64.71%	88
Accountant	18.38%	25
Consultant	1.47%	2
Bookkeeper	3.68%	5
Online community	4.41%	e
Payroll provider	0.00%	c
TaxRates.com	0.00%	c
Other (please specify)	7.35%	10
Fotal		136



Powered by 🧥 SurveyMonkey

Q6: Are you filing taxes for your business separately from your personal filing?



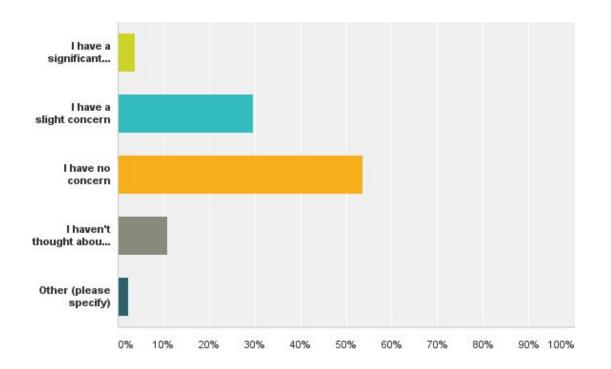


Q6: Are you filing taxes for your business separately from your personal filing?

Answer Choices	Responses	
Yes	46.51%	233
No	47.11%	236
l haven't yet decided	6.39%	32
Total		501

Q7: Does the idea of an audit concern you?

Answered: 501 Skipped: 0



Powered by 🔥 SurveyMonkey

```
~Dealstruck
```

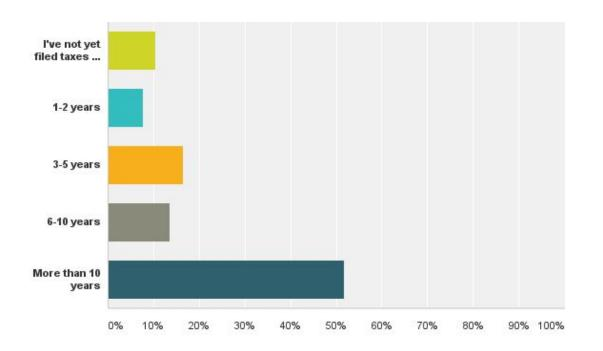
Q7: Does the idea of an audit concern you?

Answer Choices	Responses	
I have a significant concern around a potential audit	3.79%	19
l have a slight concern	29.54%	148
I have no concern	53.69%	269
l haven't thought about it	10.78%	54
Other (please specify)	2.20%	11
Total		501



Q8: How many years have you filed taxes for your business?

Answered: 501 Skipped: 0





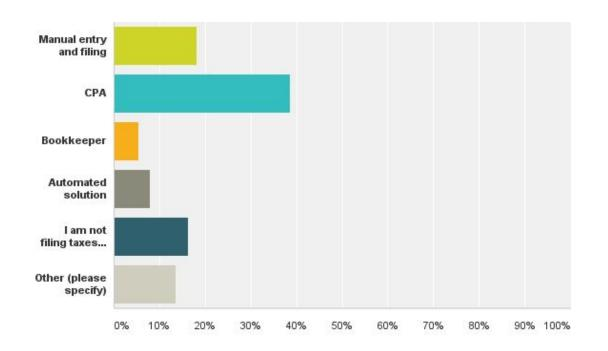
Powered by 🧥 SurveyMonkey

Q8: How many years have you filed taxes for your business?

Answer Choices	Responses	
I've not yet filed taxes for my business	10.38%	52
1-2 years	7.78%	39
3-5 years	16.57%	83
6-10 years	13.57%	68
More than 10 years	51.70%	259
Total		501

Q9: How do you handle the filing of your sales tax returns today?

Answered: 501 Skipped: 0



~Dealstruck

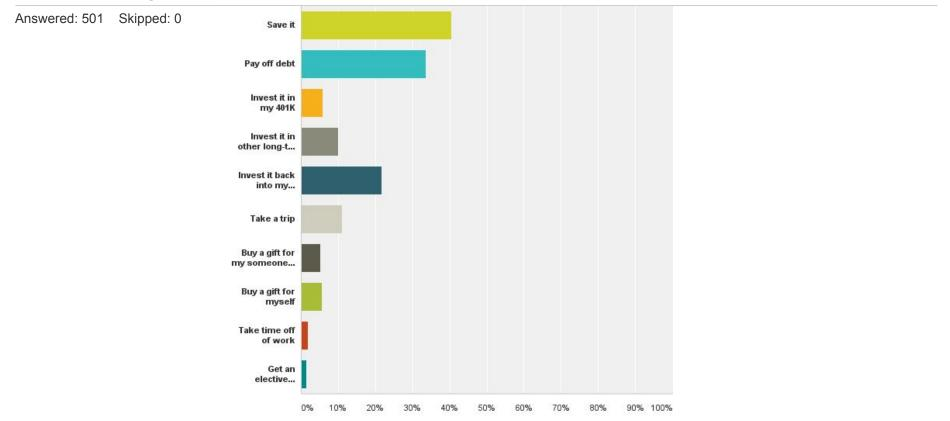
Powered by 🧥 SurveyMonkey

Q9: How do you handle the filing of your sales tax returns today?

Answer Choices	Responses	
Manual entry and filing	18.16%	91
СРА	38.52%	193
Bookkeeper	5.39%	27
Automated solution	7.98%	40
I am not filing taxes for my business	16.37%	82
Other (please specify)	13.57%	68
Total		501



Q10: What are you planning to do with your tax (personal) refund (check all that apply)



Powered by 🔥 SurveyMonkey

~Dealstruck

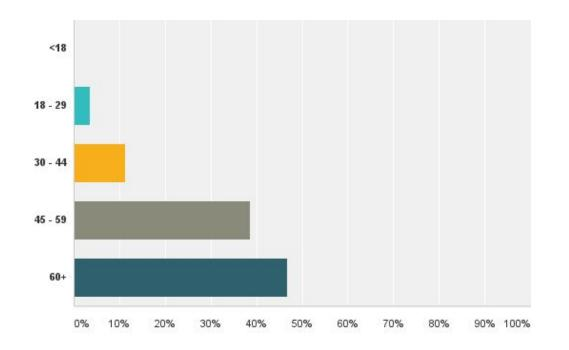
Q10: What are you planning to do with your tax (personal) refund (check all that apply)

swer Choices	Responses	
Save it	40.52%	203
Pay off debt	33.53%	168
Invest it in my 401K	5.79%	29
Invest it in other long-term assets	9.98%	50
Invest it back into my business	21.76%	109
Take a trip	10.98%	55
Buy a gift for my someone special	5.19%	26
Buy a gift for myself	5.59%	28
Take time off of work	1.80%	Ş
Get an elective medical procedure	1.40%	7
tal Respondents: 501		



Q11: Age

Answered: 501 Skipped: 0





Powered by 🏠 SurveyMonkey

Q11: Age

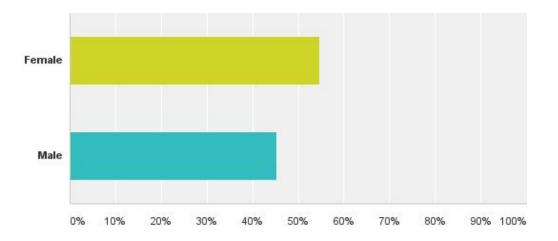
Answered: 501 Skipped: 0

Answer Choices	Responses	
<18	0.00%	0
18 - 29	3.59%	18
30 - 44	11.18%	56
45 - 59	38.52%	193
60+	46.71%	234
Total	1	501



Powered by 🏠 SurveyMonkey

Q12: What is your gender?



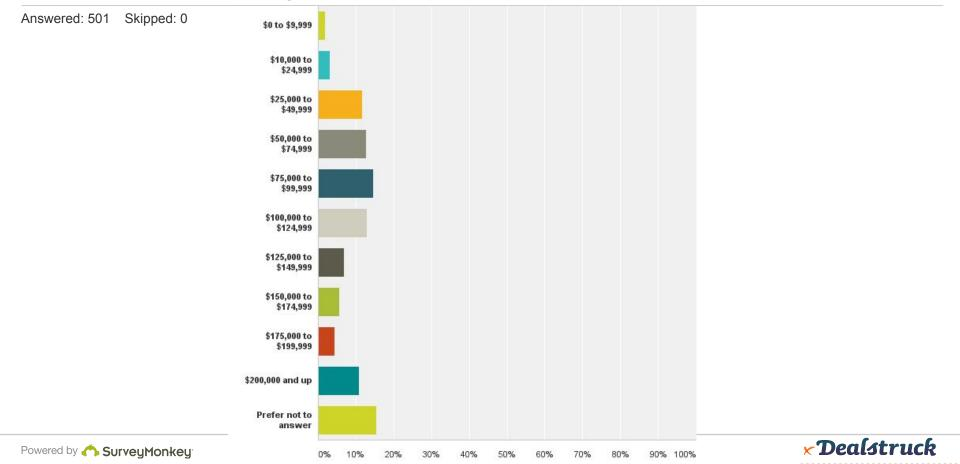


Q12: What is your gender?

Answer Choices	Responses	
Female	54.69%	274
Male	45.31%	227
Total		501



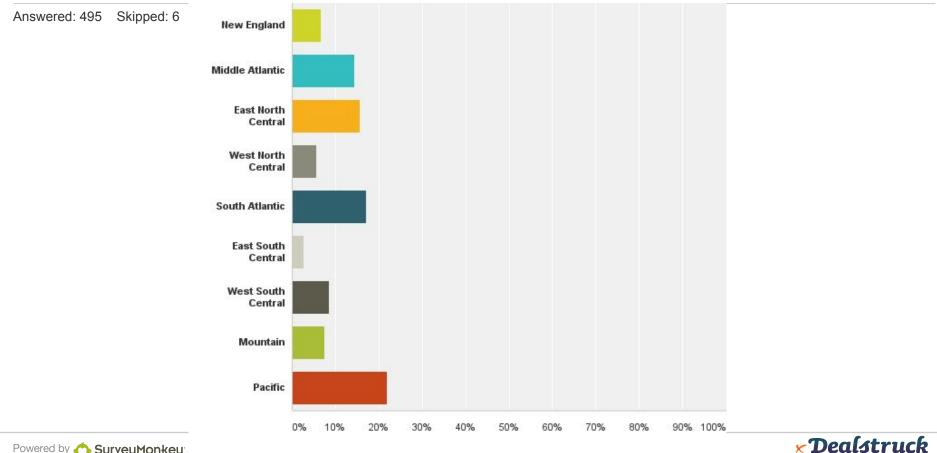
Q13: How much total combined money did all members of your HOUSEHOLD earn last year?



Q13: How much total combined money did all members of your HOUSEHOLD earn last year?

Inswer Choices	Responses	
\$0 to \$9,999	1.80%	9
\$10,000 to \$24,999	3.19%	16
\$25,000 to \$49,999	11.78%	59
\$50,000 to \$74,999	12.77%	64
\$75,000 to \$99,999	14.57%	73
\$100,000 to \$124,999	12.97%	65
\$125,000 to \$149,999	6.79%	34
\$150,000 to \$174,999	5.59%	28
\$175,000 to \$199,999	4.39%	22
\$200,000 and up	10.78%	54
Prefer not to answer	15.37%	77
otal		501

Q14: US Region





Q14: US Region

Answer Choices	Responses	
New England	6.67%	33
Middle Atlantic	14.34%	71
East North Central	15.56%	77
West North Central	5.66%	28
South Atlantic	17.17%	85
East South Central	2.63%	13
West South Central	8.48%	42
Mountain	7.47%	37
Pacific	22.02%	109
Fotal		495

